



EUROPIPELINEGROUP

BASIC DATA

ENGINE

Model*	Caterpillar C9.3B TIER IV/STAGE V
Net Flywheel power	335 HP/250 kW
Governed speed	2100 rpm
Displacement	8,8 lt - 6 in line cylinder
*Also Available TIER 3A Version	

TRANSMISSION

Туре	Hydrostatic closed circuit
Brakes	2 integrated negative control
Final Drives	Epicycloidal oil soaked
Maximum speed	1 speed - 3.22 km/h 2 speed - 6.20 km/h

CONTROLS

Туре	Hydrostatic Closed Circuit
Safety	Emergency shut-off
TSS System	Twin steering system to provide with other two levers, to drive the track independently in order to guarantee small and precise movements.

FLUID CAPACITIES

Fuel tank	350 lt
Hydraulic System circuit	400 lt
Cooling system	42 lt
Engine oil	30 lt
Final drive each	10+10 lt

HYDRAULIC SYSTEM

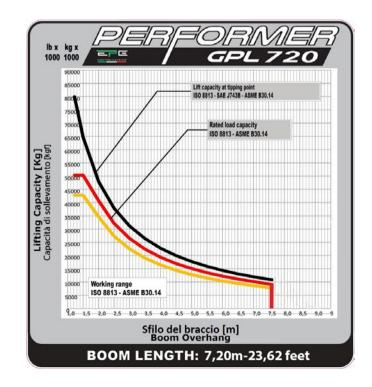
Main Pumps	3 indipendent variable Bosch-Rexroth pumps
Maximum capacity	2x367 lt/min 1x304 lt/min
Maximum operating pressure	420 bar
Service pumps	1 tandem gear pump

HARD TRACK FRAME

Dismountable, sealed and lubricated chain D9H type		
Number of bottom roller	9+9	
Number of carrying rollers	2+2	
Gauge	2,6 m	
Lenght of track on the ground	4,25 m	
Standard shoes width	800 mm	
Ground contact area	60000 cm ²	

ELECTRIC SYSTEM

Operating voltage	24 V
Maintenance free supplied batteries	2
Capacity (total)	170 Ah
Starter capacity	7,5 KW
Alternator	60 A



PIPELAYING EQUIPMENT

HYDRAULIC WINCHES

Туре	Hydraulic controlled drum reversible Driven by variable flow hydraulic pump and control valve block in open circuit
Final drive	Compact hydrostatic drive unit, three-stage planetary gear

HOOK AND BOOM WINCHES

Drum diameter	400 mm
Flange diameter	590 mm
Drum length	363 mm
Capacity	90 m
Wire rope installed	90 m
Hook speed	0-16 m/min

BOOM SPECIFICATIONS

Туре	7,3 m welded box square section
Diameter wire rope	19 mm
Min. breaking strength rope	323 KN
Part load line	8
Part boom line	б

ADJUSTABLE COUNTERWEIGHTS

Quick-disconnected counterweight system for fast disassembly of the counterweight pack.
10 leaves 583 Kg
5830 Kg

WINCH SPECIFICATIONS

MAIN PUMP	
Туре	Bosch-Rexroth axial piston variable displacement pump
VALVES	
Туре	Bosch load-sensing mobile control block proportional directional valves
Working pressure	320 bar
CONTROL	
Туре	Pilot units for remote control of winch motors
SERVICE PUMP	
Туре	Gear pump
Max capacity	10 lt/min
Working pressure	30 bar

OPTIONAL

- Closed cabin
- Air conditioning
- Rear Winch Predisposal
- Rear Winch 90mt
- Winterized Version
- Proximity Sensor
- GPS Telemetry
- Additional counterweight for up to 75 tons max lift

FEATURES

CE Approval Design

- ROPS/FOPS for best view of the top of the boom and of the load

SAFETY

- Anti - Tipping System

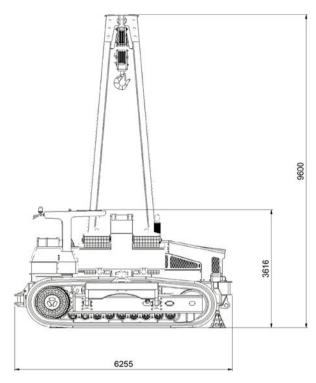
- Electronic Boom Kick-out

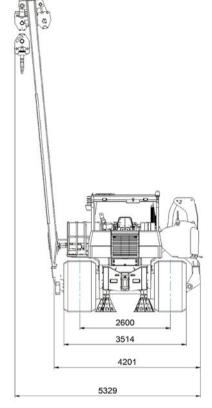
- Free Fall

- Load Monitoring System

The herein shown dimensional drawings, technical data and performance charts of our manufactured pipelayer machines are to be deemed indicative. It is faculty of the manufacturer make some modifications of the proposed products, without any obligation of advanced notice.

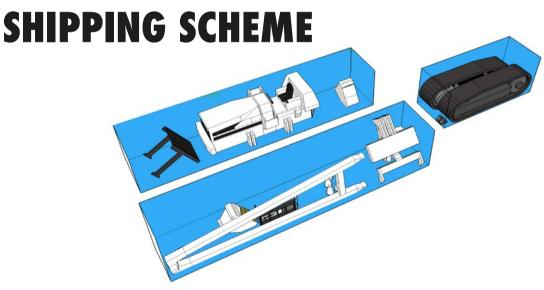
DIMENSIONS AND WEIGHTS





5

OPERATIONAL WEIGHT 55,000 KG





info@europipeline-equipment.com www.europipeline-equipment.com



EURO PIPELINE EQUIPMENT SPA Strada Provinciale 6 bis Località Cascine Draghi 29013 Carpaneto Piacentino (PC) ITALY

Registered Office via Pontaccio 8 20121 Milan ITALY